DATA SHEET

Valid from: 30.03.2021

22260370

AB-C3-10,0PVC-M8FA



Description

 $\ensuremath{\mathrm{S/A}}$ cable, 3-pos., PVC, BK, angled socket M8 on free conductor end, length 10.0 m



General data

Number of positions 3
Length of cable 10 m

General characteristics

Contact material CuSn
Contact surface material Ni/Au
Contact carrier material TPU GF

Material of grip body TPU, hardly inflammable, self-extinguishing

Material, knurls Zinc die-cast, (nickel-plated)

Sealing material NBR

Conductor data

Cable type PVC black
Cable abbreviation LiYY
Conductor cross section 0.25 mm²

AWG signal line 24

Conductor structure, signal line $32 \times 0.10 \text{ mm}$ Core diameter including insulation $1.32 \text{ mm} \pm 0.02 \text{ mm}$

Thickness, insulation ≥ 0.23 mm (Core insulation)

≥ 0.38 mm (Outer cable sheath)

External cable diameter 4.70 mm

Wire colours Brown, white, blue, black

External sheath, colour Black RAL 9005 Insulation resistance $\geq 100 \text{ M}\Omega^*\text{km}$ Conductor resistance max. 77.6 Ω/km

Nominal voltage, conductor 300 V
Test voltage, conductor 2500 V

Overall twist 4 wires, twisted

Outer sheath, material PVC Material conductor insulation PVC

Conductor material Bare Cu litz wires

Cable weight 37 kg/km

Creator: PAMA7/PDP	Document: DB22260370EN	Page 1 of 2
Released: IVSE1/PDP	Version: 02	

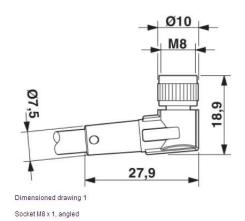
22260370	DATA SHEET	∞ I A DD
Valid from: 30.03.2021	AB-C3-10,0PVC-M8FA	WLAPP


Approvals

UL listed, E-File

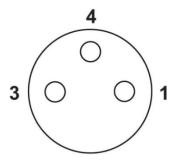
CYJV.E249137 CYJV7.E249137

Technical drawings and dimensions





Circuit diagram



Schematic diagram 1 Pin assignment M8 socket, 4-pos., view female side

Application range

For medium mechanical stress in dry conditions

Note

Photographs are not true to scale and do not represent detailed images of the respective products.