75009644

DATA SHEET

Valid from: 25.02.2019

EPIC® Kit H-BE 10 BS TBF M25



Description

- Optimally matched components.
- H-BE inserts with screw termination up to 2.5 mm² connection cross-section.
- The possibility of using higher voltages and currents as well as high reliability characterizes the EPIC® H-BE series.
- Reduced order costs. No wrong orders.



Components

Item number of the combination 75009644

Housing EPIC® H-B 10 TBF M25 (79040200)
Insert EPIC® H-BE 10 BS DR (10193000)

General characteristics

Insert H-BE10
Gender Female

Connection type Screw termination
Connection cross-section 0.5 - 2.5 mm²

Wire protection Yes
Number of contacts 10 + PE
Contact diameter 2,5 mm
Mating cycles 500

Temperature range -40°C to +100°C, short-term up to +125 °C

Housing Cable coupler hood

Gland body No

Cable entry 1x straight
Locking Double lever

Protection (DIN EN 60529) IP 65 (mated and latched)
Protection (NEMA 250/UL50E) 4 and 12 (mated and latched)

Electrical characteristics

500 V Rated voltage, IEC Rated voltage, UL 600 V Rated voltage, CSA 600 V Rated impulse voltage 6 kV Rated current, IEC 16 A Rated current, UL 16 A Rated current, CSA 16 A < 2 mOhm Contact resistance

Creator: BEGE1/PDP Dokument: DB75009644EN Page 1 of 3

Version: 02

Degree of soiling

75009644

DATA SHEET

Valid from: 25.02.2019

EPIC[®] Kit H-BE 10 BS TBF M25



Materials/Surfaces

Contacts Copper alloy, hard silver plated

PC Insulating body Flammability class according to UL94 V0

Housing Aluminium alloy, powder-coated (grey)

Locking Steel, zinc-plated

NBR Housing seal Gland body

Approvals

VDE-Approval, VDE-REG.-Nr. B437 UL File Nummer E75770 **CSA File Nummer** 053004





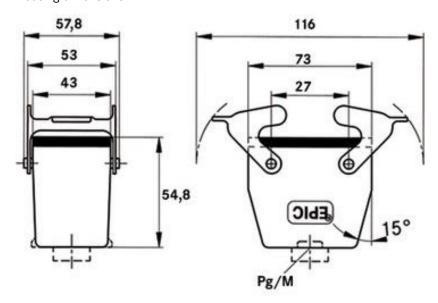


Standards

Safety standards IEC 61984; UL 1977; CSA-C22.2

Technical drawings

Housing dimensions



75009644 DATA SHEET

Valid from: 25.02.2019


EPIC® Kit H-BE 10 BS TBF M25



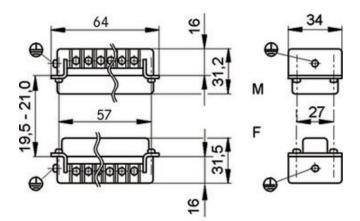
Insert

Pin assignment





Dimensions





Automation



Industrial machinery and plant engineering



Mechanical resistance



Robust



Waterproof



Temperature-resistant

Info

Universal, robust metal housings Multifunctional insert for versatile appliactions

Application range

Plant engineering, control engineering, plastics industry, light & sound technology

Remark

Photographs are not to scale and do not represent detailed images of the respective products.

Creator: BEGE1/PDP	Dokument: DB75009644EN	Page 3 of 3
Released: IVSE1/PDP	Version: 02	