75009612

DATA SHEET

Valid from: 31.10.2018

EPIC® KIT H-A 3 BS MTGB M20



Description

- H-A inserts, easy to service, with screw termination up to 2.5 mm² wire cross section
- The small H-A 3 is used whenever there is minimal space
- Easy cable connection with strait cable entry in the contacts.
- Optimally matched components
- Reduced ordering effort
- No wrong orders



Components of the combination

Article number of the combination 75009612

Housing H-A 3 MTgvb M20 (19512900)

Insert H-A 3 BS (10421000)

General characteristics

Series H-A 3 Version Female

Connection type Screw termination

Pin-arrangement 3 + PE Contact diameter 1 mm

Termination cross section Screw termination: 0,5 – 2,5 mm² (2,5 mm² with wire end sleeve,

depending on crimp profile)

Degree of protection (DIN EN 60529) IP 65 (latched)
Degree of protection (NEMA 250/UL 50E) 12, 4 (latched)

Cycles of mechanical operation 100

Temperature range -40°C to +125°C, short term up to +125

Materials and surfaces

Housing, base material Zinc die-casting
Housing, surface Powder-coating, grey
Lever Steel, zinc-plated

Insert PA

Contact, base material Copper alloy Contact, surface Hard-silver

Electrical characteristics

Rated Voltage, IEC 400 V
Rated Voltage, UL 600 V
Rated Voltage, CSA 600 V
Rated Impulse Voltage 4 kV
Rated Current, IEC 23 A
Rated Current, UL 10 A
Rated Current, CSA 10 A

Contact Resistance 1,5 - 4 mOhm

Degree of Soiling

Creator: STKU3/PDP	Document: DB75009612EN	Page 1 of 3
Released: IVSE1/PDP	Version: 00	

DATA SHEET

Valid from: 31.10.2018

75009612

EPIC® KIT H-A 3 BS MTGB M20



Approvals

VDE-Approval, VDE-REG.-Nr. B437 UL File Number E75770 CSA File Number 053004





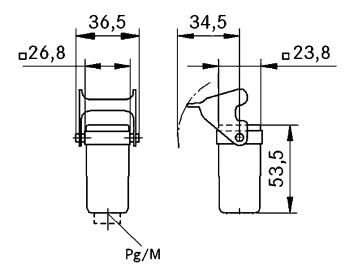


Standards

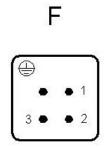
Safety Standard IEC 61984; UL 1977; CSA-C22.02

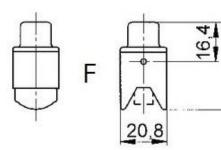
Technical Drawings

Housing



Insert





Creator: STKU3/PDP	Document: DB75009612EN	Page 2 of 3
Released: IVSE1/PDP	Version: 00	

75009612 DATA SHEET

Valid from: 31.10.2018

EPIC® KIT H-A 3 BS MTGB M20





Industrial machinery and plant engineering



Mechanical resistance



Robust



Waterproof



Assembly time



Space requirement

Info

Compact, robust metal housings size H-A 3 Robust power supply connector Straight cable entry into the contacts

Application range

Machine and equipment manufacturing Control engineering Electronic laboratory

Remark

Photographs are not to scale and do not represent detailed images of the respective products.