Valid from: 17.09.2018



Description

- These high-voltage inserts are additionally equipped with 2 switching contacts
- These high-voltage inserts are additionally equipped with 2 switching contacts
- With the relevant wiring, the lagging switch contacts interrupt the power supply before the working contacts are separated



General Characteristics

Series	H-BVE 3	
Version	Male/Female(Article 10211010)	
Wire protection	Yes	
Number of Contacts	3 + 2 + PE	
Termination Methods	Screw termination: 0.5 - 2.5 mm ²	
Temperature Range	-40°C to +100°C, short-term up to +125°C	

Mechanical Characteristics

Cycle of mechanical op	peration	100

Electrical Characteristics

Rated Voltage, IEC	630 V
Rated Voltage, UL	600 V
Rated Voltage, CSA	600 V
Rated Impulse Voltage	6 kV
Rated Current, IEC	16 A
Rated Current, UL	16 A
Rated Current, CSA	16 A
Contact Resistance	< 2 mOhm
Degree of Soiling	3

Materials and Surfaces

Contacts	Copper alloy, hard silver-plated
Insulating Body	PC
Flammability Class according to UL 94	VO

Approvals

UL-Approval, E-File-Number	E75770
VDE-tested, VDE-REG. no.	B437

Standard

Safety	Standard
--------	----------

IEC 61984, UL 1977

Creator: MANA2/PDP	Document: DB10210010EN	Page 1 of 2
Released: IVSE1/PDP	Version: 01	5
We reserve all rights according	to DIN ISO 16016.	
PD 0019/05 04.18EN		

DATA SHEET

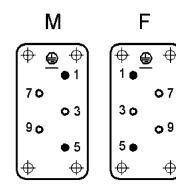
The second secon

Valid from: 17.09.2018

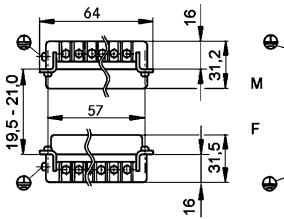
 $EPIC^{\mathbb{R}}$ H-BVE 3 SS / H-BE 3 BS

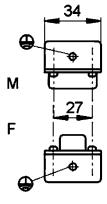
Technical Drawing





● Schaltkontakt mating contact contact de branchement O Arbeitskontakt working contact contact de travail









Industrial machinery and plant engineering

Temperature-resistant

Info

Multipole insert with lagging switch contacts Switching operations possible for disconnecting under load

Application range

Plant engineering Mechanical engineering

Remark

Photographs are not to scale and do not represent detailed images of the respective products.

Creator: MANA2/PDP Released: IVSE1/PDP	Document: DB10210010EN Version: 01	Page 2 of 2
We reserve all rights according to DIN ISO 16016		