10180400 DATA SHEET

Valid from: 17.09.2018

EPIC® H-EE 10 SC / H-EE 10 BC



Description

- H-EE inserts with high contact density based on the proven H-BE series.
- The H-EE inserts with machined contacts for a high number of pins in very tight spaces.
- For assembly in H-B housing



General Characteristics

Series H-EE 10 machined

Version Male/Female(Article 10181400)

Number of Contacts 10 + PE

Termination Methods Crimp termination: 0.5 – 4.0 mm²

Temperature Range -40°C to +100°C, short-term up to +125°C

Mechanical Characteristics

Cycle of mechanical operation 100

Electrical Characteristics

Rated Voltage, IEC 500 V Rated Voltage, UL 600 V 600 V Rated Voltage, CSA Rated Impulse Voltage 6 kV Rated Current, IEC 16 A Rated Current, UL 16 A Rated Current, CSA 16 A **Contact Resistance** < 2 m0hm

Degree of Soiling 3

Materials and Surfaces

Contacts Copper alloy, hard silver/gold-plated

Insulating Body PC Flammability Class according to UL 94 V0

Approvals

UL-Approval, E-File-Number E75770

Standard

Safety Standard IEC 61984, UL 1977

Creator: MANA2/PDP	Document: DB10180400EN	Page 1 of 2
Released: IVSE1/PDP	Version: 02	

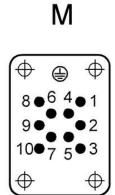
DATA SHEET 10180400 Valid from: EPIC[®] H-EE 10 SC / H-EE 10 BC

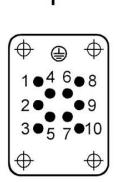


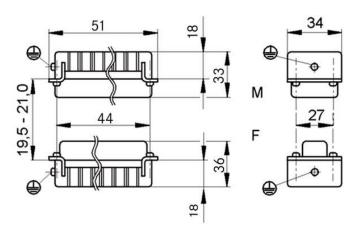
Technical Drawings

17.09.2018













Industrial machinery and plant engineering



Temperature-resistant

Info

Inserts with high contact density for medium power

Application range

Mechanical engineering Plant engineering

Remark

Photographs are not to scale and do not represent detailed images of the respective products.

Creator: MANA2/PDP	Document: DB10180400EN	Page 2 of 2
Released: IVSE1/PDP	Version: 02	