44423206

DATA SHEET

Valid from: 26.04.2021

EPIC® H-BE 24 SP / H-BE 24 BP



Description

- Inserts of the EPIC[®] H-BE series are considered classics in the industry and are ideal for use with higher voltages and currents.
- In the EPIC[®] H-BE series, inserts of different connection types can be combined with each other as desired within the same size (screw, crimp, cage clamp or push-in).
- Push-in connection allows the shortest connection times: Wires with
 end sleeves can be inserted and contacted completely without tools; to
 release the contact, simply press the orange button. For stranded wires
 without ferrules, the button must be pressed to open the spring before
 insertion or removal.
- The round test socket for 2mm standard measuring tips is positioned in such a way that it is still accessible for a signal test even if the insert is already installed in the panel mount housing.
- · Wide range of matching housing variations





General Characteristics

Series H-BE 24: 1 -24; 25 - 48

 Version 1 - 24
 Male: 44423206; Female: 44423207

 Version 25 - 48
 Male: 44423210; Female: 44423211

Size 24B / 48B (Version 25 - 48)

Conductor conductor stiff or flexible with cable end-sleeves

Number of Contacts 24 + PE; (48+2xPE)
Connection Push-In: 0,14-2,5 mm²

Temperature Range -40°C to +100°C, short-term up to +125°C

Mechanical Characteristics

Cycle of mechanical operation 500

Electrical Characteristics

Rated Voltage, IEC 500 V
Rated Voltage, UL & CSA 600 V
Rated Impulse Voltage 6 kV
Rated Current, IEC 16 A
Rated Current, UL &CSA 13 A
Contact Resistance < 3 mOhm

Degree of Soiling 3

Materials and Surfaces

Contacts Copper alloy, hard silver-plated

Insulating Body PA Flammability Class according to UL 94 V0

Approvals

UL-File Number E75770

Standard

Safety Standard IEC 61984, UL1977, CSA 22.2 182.3

Creator: STKU3/PDP	Document: DB44423206EN	Page 1 of 3
Released: IVSE1/PDP	Version: 00	

44423206

DATA SHEET

Valid from: 26.04.2021 EPIC® H-BE 24 SP / H-BE 24 BP

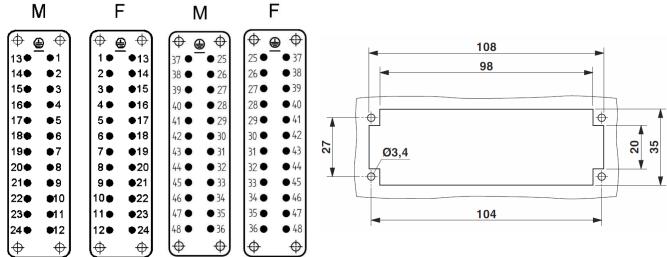


Technical Drawings

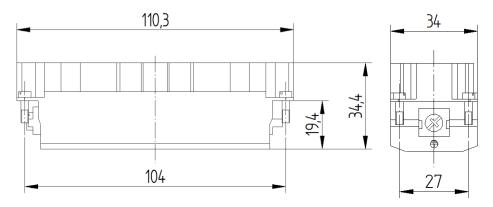
Pin-arrangement:



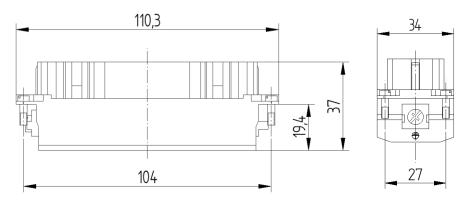
Mounting cutout when used without housing:



Male part, dimensions



Female part, dimensions



Creator: STKU3/PDP	Document: DB44423206EN	Page 2 of 3
Released: IVSE1/PDP	Version: 00	

44423206 DATA SHEET

Valid from: 26.04.2021

EPIC[®] H-BE 24 SP / H-BE 24 BP





Robust



Temperature resistant

Info

Multifunctional insert for versatile appliactions Screw, crimp, cage clamp and Push-In version - freely combinable

Application range

Mechanical engineering Light & sound technology Plastics industry

Remark

Photographs are not to scale and do not represent detailed images of the respective products.



Creator: STKU3/PDP Document: DB44423206EN Page 3 of 3

Version: 00